DR SANTOSH KUMAR

# ROBOTIC KNEE REPLACEMENT



A COMPREHENSIVE GUIDE FOR PATIENTS

## Table Of Contents

Chapter 1: Understanding Robotic Knee	
Replacement	4
What is Robotic Knee Replacement?	5
Benefits of Robotic Knee Replacement	7
Who is a Candidate for Robotic Knee	
Replacement?	9
Chapter 2: Preparing for Robotic Knee	
Replacement Surgery	12
<b>Consultation with Orthopedic Surgeon</b>	13
Pre-surgery Tests and Evaluations	16
Preparing Your Home for Recovery	17
<b>Chapter 3: The Robotic Knee Replacement</b>	
Procedure	19
How Robotic Knee Replacement Works	20
What to Expect During Surgery	24
<b>Recovery Timeline and Rehabilitation</b>	25

## Robotic Knee Replacement: A Comprehensive Guide for Patients

<b>Chapter 4: Robotic Knee Replacement Success</b>	
Stories and Testimonials	28
Patient Testimonial: Abhishek's Journey to	
Recovery	29
<b>Patient Testimonial: Sonali's Experience with</b>	
Robotic Knee Replacement	32
Patient Testimonial: Kaushik's Story of	
Regaining Mobility	34
<b>Chapter 5: Life After Robotic Knee Replacement</b>	36
Managing Pain and Discomfort	37
Physical Therapy and Exercises	38
<b>Returning to Daily Activities and Hobbies</b>	40
<b>Chapter 6: Frequently Asked Questions About</b>	
Robotic Knee Replacement	42
How Long Will My Robotic Knee Replacement	
Last?	43
Can I Play Sports After Robotic Knee	
Replacement?	44

Robotic Knee Replacement: A Comprehensive Guide for Patients

What Are the Risks and Complications of	
Robotic Knee Replacement?	46
Chapter 7: Finding the Right Surgeon for Your	
Robotic Knee Replacement	48
Researching Orthopedic Surgeons	49
<b>Questions to Ask During Your Consultation</b>	50
<b>Choosing the Best Surgeon for Your Needs</b>	52
<b>Chapter 8: Resources for Patients Considering</b>	
Robotic Knee Replacement	54
Support Groups and Online Communities	55
Chapter 9: Conclusion	57
Taking Control of Your Knee Health	58
Embracing a New Chapter with Robotic Knee	
Replacement	60
Moving Forward with Confidence in Your	
Recovery	61
Watch Video	63
Disclaimer	64

## O1 Chapter 1: Understanding Robotic Knee Replacement

### What is Robotic Knee Replacement?

Robotic knee replacement is a cutting-edge surgical technique that combines the expertise of orthopedic surgeons with the precision of robotic technology to provide patients with a more accurate and efficient knee replacement procedure. This innovative approach allows surgeons to create a personalized surgical plan based on each patient's unique anatomy, ensuring optimal implant positioning and alignment for better long-term outcomes.

During a robotic knee replacement procedure, the surgeon uses a robotic arm to assist in the removal of damaged bone and tissue and the placement of the new artificial knee joint. The robotic arm is guided by a computer program that has been pre-programmed with the patient's specific anatomy, allowing for precise cuts and adjustments that may not be possible with traditional techniques. This level of precision can result in less tissue damage, reduced blood loss, and faster recovery times for patients.

One of the key benefits of robotic knee replacement is the ability to achieve a more accurate implant placement, which can lead to improved stability, range of motion, and overall function of the knee joint. By customizing the surgical plan to each patient's unique anatomy, surgeons can optimize the fit and alignment of the new knee joint, reducing the risk of complications and the need for revision surgery in the future.



Patients who undergo robotic knee replacement surgery often experience less pain, faster recovery, and better overall outcomes compared to traditional knee replacement procedures. With advancements in robotic technology and surgical techniques, more patients are able to undergo knee replacement surgery with confidence, knowing they are receiving the most advanced care available.

In conclusion, robotic knee replacement is revolutionizing the field of orthopedic surgery by providing patients with a more precise, personalized, and efficient treatment option for knee arthritis and other degenerative conditions. By combining the expertise of skilled surgeons with the precision of robotic technology, patients can expect improved outcomes, faster recovery times, and a higher quality of life following their procedure. If you are considering knee replacement surgery, be sure to discuss the option of robotic surgery with your orthopedic surgeon to determine if it is the right choice for you.

## Benefits of Robotic Knee Replacement

Robotic knee replacement surgery offers numerous benefits to patients, making it a popular choice for those seeking relief from debilitating knee pain. One of the key advantages of robotic knee replacement is the high level of precision it provides. With the use of advanced imaging technology and robotic assistance, surgeons are able to create a customized treatment plan for each patient, resulting in a more accurate and successful procedure.



Another benefit of robotic knee replacement is the shorter recovery time compared to traditional surgery. By using robotic technology, surgeons are able to perform the procedure with smaller incisions, leading to less tissue damage and a quicker healing process. Patients who undergo robotic knee replacement often experience less pain and swelling post-surgery, allowing them to return to their normal activities sooner. In addition to a faster recovery time, robotic knee replacement surgery also offers improved outcomes for patients. Studies have shown that robotic-assisted procedures result in better alignment and positioning of the knee implant, leading to a more natural feel and function. This can help patients achieve better long-term results and reduce the risk of complications down the line.




Furthermore, robotic knee replacement can help patients achieve a more comfortable and active lifestyle. By restoring mobility and reducing pain, patients are able to enjoy activities

that may have been limited before surgery. Whether it's going for a walk, playing sports, or simply getting up and down stairs with ease, robotic knee replacement can greatly improve a patient's quality of life.

Overall, robotic knee replacement surgery offers patients a safe and effective option for treating severe knee pain and arthritis. With its precision, shorter recovery time, improved outcomes, and ability to enhance a patient's quality of life, robotic knee replacement is a valuable tool in the field of orthopedic surgery. Patients considering this procedure can feel confident in its benefits and the positive impact it can have on their overall well-being.

## Who is a Candidate for Robotic Knee Replacement?

When considering whether robotic knee replacement surgery is the right option for you, it is important to understand who is a suitable candidate for this advanced procedure. Generally, candidates for robotic knee replacement are individuals who are experiencing severe knee pain and limited mobility due to osteoarthritis or other degenerative conditions. These individuals may have tried other conservative treatments such as medication, physical therapy, or injections with little to no relief.



Additionally, candidates for robotic knee replacement should be in overall good health and have realistic expectations about the outcomes of the surgery. It is important for patients to understand that while robotic knee replacement can offer significant pain relief and improved function, it is not a cure-all and may not completely eliminate all symptoms. Patients should also be committed to following their surgeon's post-operative rehabilitation plan to ensure the best possible outcome.

Age is not necessarily a limiting factor when it comes to robotic knee replacement candidacy. While older patients may have concerns about undergoing surgery, studies have shown that age alone is not a determining factor in the success of robotic knee replacement. In fact, many older adults have experienced significant improvements in their quality of life after undergoing robotic knee replacement surgery.

Patients with a history of previous knee surgeries, such as arthroscopy or partial knee replacement, may also be candidates for robotic knee replacement. In some cases, these previous surgeries may have contributed to the development of osteoarthritis or other degenerative conditions that could benefit from robotic knee replacement. It is important for patients to discuss their medical history and previous treatments with their orthopedic surgeon to determine if robotic knee replacement is the best option for them.

Ultimately, the decision to undergo robotic knee replacement surgery should be made in consultation with a qualified orthopedic surgeon who specializes in robotic-assisted procedures. These surgeons have the expertise and experience to determine if a patient is a suitable candidate for robotic knee replacement and can provide valuable guidance throughout the treatment process. By working closely with their healthcare team, patients can make informed decisions about their knee health and take the necessary steps towards a pain-free and active lifestyle.

# 02 Chapter 2: Preparing for Robotic Knee Replacement Surgery



## Consultation with Orthopedic Surgeon

Consultation with an orthopedic surgeon is an essential step in the process of considering robotic knee replacement surgery. This consultation allows patients to discuss their concerns, ask questions, and receive expert advice on whether robotic knee replacement is the right choice for them. During the consultation, the orthopedic surgeon will evaluate the patient's medical history, perform a physical examination, and review any imaging studies, such as X-rays or MRI scans.

One of the key benefits of consulting with an orthopedic surgeon is the opportunity to have a personalized treatment plan tailored to the patient's specific needs. The surgeon will take into account factors such as the patient's age, overall health, and level of physical activity in order to determine the most appropriate course of action. This individualized approach helps ensure the best possible outcome for each patient undergoing robotic knee replacement surgery. In addition to discussing the surgical procedure itself, the orthopedic surgeon will also provide information on what to expect before, during, and after surgery. This may include details about the preoperative preparation, the anesthesia used during the procedure, the recovery process, and any potential risks or complications associated with robotic knee replacement. By having a thorough understanding of the entire surgical process, patients can feel more confident and prepared for their upcoming surgery.

Furthermore, the consultation with an orthopedic surgeon offers patients the opportunity to address any concerns or fears they may have about undergoing robotic knee replacement surgery. The surgeon can provide reassurance and guidance on how to manage any anxiety or uncertainty leading up to the procedure. Patients are encouraged to ask questions and seek clarification on any aspect of the surgery, as this can help alleviate any apprehension and ensure a smoother experience overall.

Overall, consulting with an orthopedic surgeon is a crucial step in the journey towards robotic knee replacement surgery. By meeting with a knowledgeable and experienced surgeon, patients can gain valuable insight, personalized recommendations, and peace of mind as they prepare for this life-changing procedure. The consultation serves as a foundation for a successful surgical experience and ultimately, a successful outcome for patients seeking relief from knee pain and improved mobility.



Image: Dr Santosh Kumar & team performing Robotic knee replacement surgery.



### **Pre-surgery Tests and Evaluations**

Before undergoing robotic knee replacement surgery, patients will need to undergo a series of pre-surgery tests and evaluations to ensure they are healthy enough for the procedure. These tests are crucial in determining the patient's overall health, identifying any potential risks, and creating a personalized treatment plan. By following these pre-surgery protocols, patients can increase the likelihood of a successful outcome and reduce the risk of complications during and after the surgery.

One of the first tests patients can expect to undergo is a physical examination, where their orthopedic surgeon will assess their overall health and examine their knee joint. This exam will help the surgeon determine the extent of the damage to the knee joint and identify any other underlying conditions that may impact the surgery. In addition to the physical examination, patients may also undergo blood tests, X-rays, and other imaging tests to provide the surgeon with a comprehensive view of the knee joint and surrounding structures.

Patients may also be required to undergo a psychological evaluation prior to robotic knee replacement surgery. This evaluation helps the medical team assess the patient's mental and emotional readiness for the procedure, as well as their ability to adhere to post-operative rehabilitation protocols. By addressing any psychological concerns before surgery, patients can better prepare themselves for the challenges of recovery and improve their overall outcomes. In addition to physical and psychological evaluations, patients may also need to make lifestyle changes leading up to the surgery. This can include losing weight, quitting smoking, and improving overall fitness levels to optimize surgical outcomes and reduce the risk of complications. By following these pre-surgery recommendations, patients can improve their overall health and increase the likelihood of a successful robotic knee replacement surgery.

Overall, pre-surgery tests and evaluations play a crucial role in preparing patients for robotic knee replacement surgery. By undergoing these assessments, patients can identify any potential risks, address underlying health conditions, and create a personalized treatment plan that will optimize their outcomes. By following these pre-surgery protocols and making necessary lifestyle changes, patients can improve their overall health and increase the likelihood of a successful robotic knee replacement surgery.

## **Preparing Your Home for Recovery**

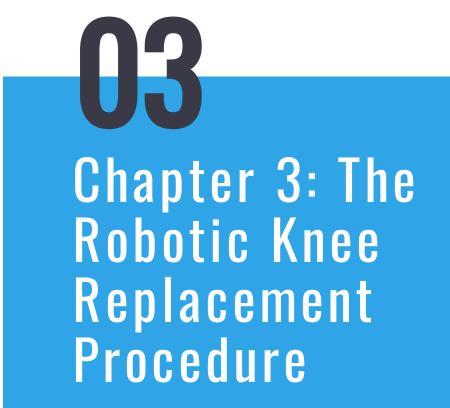
As you prepare for robotic knee replacement surgery, it is important to also prepare your home for a successful recovery. This subchapter will provide you with tips and recommendations on how to create a safe and comfortable environment for your post-surgery rehabilitation.

First and foremost, make sure to declutter your living space to create clear pathways for easy navigation. Remove any tripping hazards such as loose rugs, electrical cords, or cluttered furniture. Consider installing handrails or grab bars in key areas, such as the bathroom and stairways, to provide extra support and stability. Next, create a recovery station in your home that is equipped with all the essentials you will need during your rehabilitation period. This could include items such as a comfortable chair with a firm seat and armrests, a raised toilet seat, a shower chair, and a reacher/grabber tool to help you pick up items without bending or reaching.

It is also important to stock up on necessary supplies before your surgery, such as medications, wound care supplies, and assistive devices like a walker or cane. Consider preparing easy-to-make meals and stocking up on groceries to avoid the need for frequent trips to the store during your recovery.

Lastly, enlist the help of friends and family members to assist you with household chores, errands, and transportation to medical appointments. Having a support system in place will not only make your recovery more manageable but also provide you with emotional support during this challenging time.

By taking the time to prepare your home for recovery, you can ensure a smoother and more successful rehabilitation process following your robotic knee replacement surgery. Remember, your health and well-being are the top priority, so do not hesitate to ask for help and make any necessary adjustments to create a safe and comfortable environment for your recovery journey.



## How Robotic Knee Replacement Works

Robotic knee replacement surgery is a groundbreaking procedure that utilizes advanced technology to provide more precise and accurate results compared to traditional knee replacement surgery. In this subchapter, we will explore how robotic knee replacement works and why it is becoming increasingly popular among patients seeking relief from knee pain and improved mobility.



During a robotic knee replacement surgery, the orthopedic surgeon uses a robotic arm to assist in the precise placement of the knee implant. This robotic arm is equipped with a camera and sensors that provide real-time feedback to the surgeon, allowing for greater accuracy and precision in positioning the implant. This technology helps to ensure that the implant is placed in the optimal position for the patient's unique anatomy, leading to better outcomes and a more natural feel postsurgery. One of the key benefits of robotic knee replacement surgery is the ability to create a personalized surgical plan for each patient. Using advanced imaging technology, the surgeon can create a 3D model of the patient's knee, allowing them to pre-plan the surgery and optimize the placement of the implant. This personalized approach helps to minimize the risk of complications and improve the overall success rate of the surgery.

#### Watch Video - Robotic Knee Replacement Surgery Tour



Watch in action how the Robotic Knee Replacement Surgery is done. Click the above image or this link : https://www.youtube.com/watch?v=-1ZKCbwFbfo

Dr Santosh Kumar

Page 21

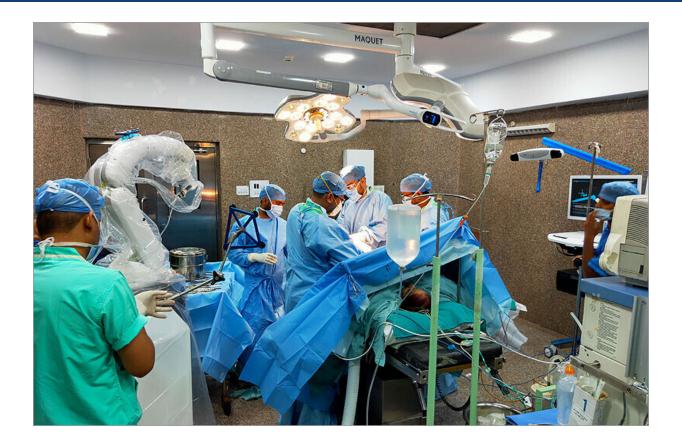
In addition to improved accuracy and precision, robotic knee replacement surgery also offers a faster recovery time compared to traditional knee replacement surgery. Patients who undergo robotic knee replacement surgery typically experience less pain, swelling, and stiffness post-surgery, allowing them to return to their normal activities sooner. This quicker recovery time is one of the reasons why many patients are choosing robotic knee replacement surgery over traditional methods.



Overall, robotic knee replacement surgery offers patients a safer, more accurate, and more personalized approach to knee replacement. By utilizing advanced technology and a personalized

surgical plan, patients can experience improved outcomes, faster recovery times, and a higher level of satisfaction with their new knee. If you are considering knee replacement surgery, be sure to discuss the option of robotic knee replacement with your orthopedic surgeon.

### Robotic Knee Replacement: A Comprehensive Guide for Patients

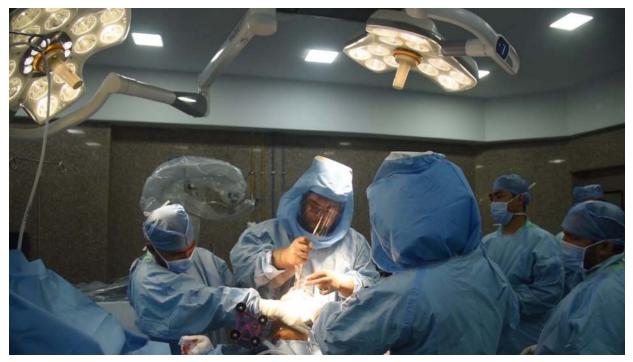


Robotic Knee Replacement has a high success rate due to outstanding precision & zero % of human error. - Dr Santosh Kumar

Dr Santosh Kumar with Cuvis Active Robot for Joint Replacement

## What to Expect During Surgery

In this subchapter, we will discuss what patients can expect during robotic knee replacement surgery. This innovative procedure offers numerous benefits, including increased precision and faster recovery times. By understanding what to expect during surgery, patients can feel more informed and prepared for the process ahead.



First and foremost, patients can expect to undergo pre-operative preparations before their robotic knee replacement surgery. This may include blood tests, imaging scans, and a thorough medical evaluation to ensure they are in optimal health for the procedure. Patients will also meet with their surgical team to discuss any questions or concerns they may have and to go over the details of the surgery.

#### Robotic Knee Replacement: A Comprehensive Guide for Patients

During the surgery itself, patients can expect to be placed under general anesthesia to ensure they are comfortable and pain-free throughout the procedure. The robotic arm will be guided by the surgeon to precisely remove damaged tissue and install the new knee implant. The entire surgery typically takes a few hours, and patients can expect to wake up in the recovery room afterwards.

After surgery, patients can expect to stay in the hospital for a few days for monitoring and physical therapy. This is an important part of the recovery process, as it helps patients regain strength and mobility in their new knee. Patients may also be prescribed pain medication and given instructions for at-home care to ensure a smooth recovery.

In the weeks and months following surgery, patients can expect to gradually increase their activity levels and work with a physical therapist to regain full function in their new knee. With proper care and dedication to rehabilitation, patients can expect to see significant improvements in their mobility and quality of life after robotic knee replacement surgery.

### **Recovery Timeline and Rehabilitation**

After undergoing robotic knee replacement surgery, patients can expect a specific timeline for their recovery and rehabilitation. The first few days following surgery are focused on pain management and monitoring for any potential complications. Most patients will be able to start physical therapy within the first 24 hours to begin regaining strength and mobility in the affected knee. By the end of the first week, patients typically begin to notice improvements in their range of motion and reduced pain levels.

In the following weeks, patients will continue to progress in their rehabilitation program, focusing on increasing strength, flexibility, and stability in the knee joint. Physical therapy sessions may increase in intensity and frequency as the patient's condition improves. By the end of the first month, many patients are able to perform daily activities with minimal discomfort and are well on their way to a full recovery.



Around the six-week mark, patients can expect to see significant improvements in their knee function and mobility. Many patients are able to return to work and resume light activities at this time. By three months post-surgery, most patients have regained a majority of their strength and flexibility in the knee, allowing them to participate in more vigorous physical activities. It is important for patients to continue following their rehabilitation program even after they have returned to their normal daily activities. Consistent exercise and physical therapy can help maintain the strength and flexibility of the knee joint, reducing the risk of future complications. By six months post-surgery, many patients report feeling almost back to their pre-surgery level of function, with minimal to no pain in the affected knee.

Overall, the recovery timeline for robotic knee replacement surgery can vary from patient to patient, depending on factors such as age, overall health, and adherence to the rehabilitation program. By following the guidance of their healthcare team and committing to their recovery plan, patients can expect to see significant improvements in their knee function and quality of life following surgery.



## 04 Chapter 4: Robotic Knee Replacement Success Stories and Testimonials



This is a representative image

## Patient Testimonial: Abhishek's Journey to Recovery

Abhishek's journey to recovery after undergoing robotic knee replacement surgery is nothing short of inspiring. Before the surgery, Abhishek had been struggling with severe knee pain for years, making simple tasks like walking and climbing stairs nearly impossible. After consulting with his orthopedic surgeon, Abhishek decided to undergo robotic knee replacement surgery in hopes of finding relief and regaining his mobility. The surgery itself was a success, thanks to the precision and accuracy of the robotic technology used during the procedure. Abhishek's orthopedic surgeon Dr Santosh Kumar was able to customize the surgery to fit Abhishek's specific anatomy, resulting in a more natural-feeling and functioning knee replacement. The minimally invasive nature of the robotic surgery also meant that Abhishek experienced less pain and a quicker recovery time compared to traditional knee replacement surgery.

In the weeks following the surgery, Abhishek diligently followed his physical therapy regimen and gradually started to see improvements in his mobility and overall quality of life. With each passing day, Abhishek's strength and range of motion in his new knee continued to improve, allowing him to do things he hadn't been able to do in years. He was able to walk without pain, climb stairs with ease, and even participate in activities he had long given up on.

As Abhishek's recovery progressed, he began to feel like his old self again - only better. He was no longer limited by his knee pain and was able to enjoy a more active and fulfilling lifestyle. Abhishek's success story serves as a testament to the power of robotic knee replacement surgery in restoring mobility and improving quality of life for patients suffering from chronic knee pain. In sharing his journey to recovery, Abhishek hopes to inspire others who may be considering robotic knee replacement surgery. He wants them to know that there is hope for a better, pain-free future and that with the right mindset and dedication to rehabilitation, they too can experience the life-changing benefits of this advanced surgical technology. Abhishek's story is a reminder that with the help of robotic knee replacement surgery, a brighter future is possible for those struggling with chronic knee pain.



### Patient Testimonial: Sonali's Experience with Robotic Knee Replacement

In this subchapter, we will delve into Sonali's personal experience with robotic knee replacement surgery. Sonali, a 56-year-old woman, had been struggling with knee pain for years due to osteoarthritis. After trying various conservative treatments with little relief, she decided to explore the option of robotic knee replacement surgery. Sonali's decision to undergo robotic knee replacement was not an easy one, but she felt confident in the technology and her surgeon's expertise.

Before the surgery, Sonali had many concerns and fears about the procedure. She was worried about the potential risks and complications, as well as the recovery process. However, her surgeon Dr Santosh Kumar took the time to explain the benefits of robotic knee replacement, such as greater precision and accuracy during surgery, which ultimately helped alleviate some of her concerns.

On the day of the surgery, Sonali was nervous but also excited about the prospect of finally finding relief from her chronic knee pain. The surgery went smoothly, thanks to the advanced technology of the robotic system, which allowed her surgeon to make precise incisions and placements of the knee implant. Sonali was amazed at how quickly she began to feel better after the surgery, with less pain and swelling than she had anticipated. Throughout her recovery process, Sonali followed her surgeon's recommendations for physical therapy and rehabilitation. She was diligent about doing her exercises and attending follow-up appointments to ensure a successful recovery. Sonali's hard work and dedication paid off, as she gradually regained strength and mobility in her knee, allowing her to return to her favorite activities pain-free.

Today, Sonali is grateful for the decision to undergo robotic knee replacement surgery. She is able to enjoy an active lifestyle once again, without the limitations of knee pain. Sonali hopes that sharing her story will inspire others who are considering robotic knee replacement to take the leap and experience the lifechanging benefits of this innovative technology.



## SEATED CROSS LEGGED IN JUST 2 DAYS

Dr Santosh Kumar

Page 33

## Patient Testimonial: Kaushik's Story of Regaining Mobility

In this subchapter, we will delve into the inspiring journey of Kaushik, a patient who regained mobility and independence through robotic knee replacement surgery. Kaushik had been suffering from severe knee pain for years, which greatly impacted his quality of life. Simple tasks like walking or climbing stairs had become excruciatingly painful for him. After exploring various treatment options, Kaushik decided to undergo robotic knee replacement surgery as a last resort.

Before the surgery, Kaushik had concerns about the procedure and recovery process. However, he was reassured by Dr Santosh Kumar who explained the benefits of robotic knee replacement, such as increased precision and faster recovery times. Kaushik felt confident in his decision and was eager to regain his mobility.

After the surgery, Kaushik was amazed at how quickly he began to notice improvements in his knee function. With the help of physical therapy and a personalized exercise plan, he was able to gradually increase his range of motion and strength. Within a few months, Kaushik was able to walk without pain and even participate in activities he had previously given up on. Kaushik's success story serves as a testament to the effectiveness of robotic knee replacement surgery in restoring mobility and improving quality of life. His dedication to his recovery and the support of his healthcare team were crucial in his journey to regaining independence. Through sharing his story, Kaushik hopes to inspire others who are considering robotic knee replacement to take the leap and invest in their health and wellbeing.

In conclusion, Kaushik's story of regaining mobility through robotic knee replacement surgery is a powerful example of the life-changing impact this procedure can have on patients. By sharing his experience, Kaushik hopes to encourage others who are struggling with knee pain to explore their treatment options and consider the benefits of robotic surgery. With determination, support, and the right medical team, patients like Kaushik can look forward to a future full of mobility, independence, and improved quality of life.



## She walks with <u>confidence</u> on the next day of Knee Replacement !



Before Surgery

After Surgery

SUCCESS STORY

Dr. Santosh Kumar Knee & Joints Specialist www.MyKneeMyLife.org Tel : +91 98319 11584



## **05** Chapter 5: Life After Robotic Knee Replacement

Dr Santosh Kumar

Page 36

### **Managing Pain and Discomfort**

Pain and discomfort are common concerns for patients undergoing robotic knee replacement surgery. However, there are several strategies that can help manage these symptoms and improve overall comfort during the recovery process.

One of the most effective ways to manage pain and discomfort after robotic knee replacement surgery is through the use of pain medication. Your healthcare provider will prescribe pain medication to help alleviate any discomfort you may experience during the recovery process. It is important to take these medications as directed and to communicate with your healthcare provider if you are experiencing persistent pain or discomfort.

In addition to medication, there are other strategies that can help manage pain and discomfort after robotic knee replacement surgery. Physical therapy is an important aspect of the recovery process and can help improve mobility, strength, and overall comfort. Your physical therapist will work with you to develop a personalized exercise program that will help you regain strength and function in your knee.

It is also important to practice proper wound care to prevent infection and promote healing. Keeping your incision clean and dry, as well as following any specific instructions provided by your healthcare provider, can help reduce discomfort and promote a faster recovery. Finally, maintaining a healthy lifestyle can also help manage pain and discomfort after robotic knee replacement surgery. Eating a balanced diet, staying hydrated, and getting regular exercise can all help improve your overall well-being and reduce discomfort during the recovery process. By following these strategies and working closely with your healthcare team, you can effectively manage pain and discomfort after robotic knee replacement surgery and achieve a successful recovery.



#### Physical Therapy and Exercises

Physical therapy plays a crucial role in the recovery process following a robotic knee replacement surgery. Through a series of exercises and stretches, patients can improve their range of motion, strength, and overall function of their new knee joint. These exercises are designed to gradually build up the muscles surrounding the knee, reduce stiffness, and increase flexibility. By working with a physical therapist, patients can ensure they are performing the exercises correctly and safely.

One of the key components of physical therapy after robotic knee replacement surgery is strengthening exercises. These exercises target the muscles in the legs and around the knee joint to help improve stability and support. By gradually increasing the intensity of these exercises, patients can build up their strength and endurance, ultimately leading to improved mobility and function. Some common strengthening exercises include leg lifts, squats, and lunges, all of which can be modified to accommodate each patient's individual needs and abilities.

In addition to strengthening exercises, patients will also participate in stretching exercises to help improve flexibility and range of motion in the knee joint. These exercises focus on stretching the muscles and ligaments surrounding the knee to reduce stiffness and improve overall mobility. By incorporating gentle stretches into their daily routine, patients can help prevent muscle tightness and maintain optimal joint function. Some common stretching exercises include hamstring stretches, calf stretches, and quad stretches, all of which can be performed both with the assistance of a physical therapist and at home.

It is important for patients undergoing robotic knee replacement surgery to stay committed to their physical therapy regimen in order to achieve the best possible outcomes. Consistency and dedication to performing the prescribed exercises are key to a successful recovery. By following the guidance of their physical therapist and staying proactive in their rehabilitation, patients can maximize the benefits of their new knee joint and regain their quality of life. Through hard work and perseverance, patients can achieve long-lasting results and enjoy a pain-free, active lifestyle. Overall, physical therapy and exercises are essential components of the recovery process for patients undergoing robotic knee replacement surgery. By participating in a personalized rehabilitation program, patients can improve their strength, flexibility, and function of their new knee joint. Through a combination of strengthening and stretching exercises, patients can work towards regaining their mobility and independence. With the support of a skilled physical therapist and a commitment to their rehabilitation plan, patients can achieve successful outcomes and enjoy the benefits of their robotic knee replacement for years to come.

### **Returning to Daily Activities and Hobbies**

Returning to daily activities and hobbies after undergoing robotic knee replacement surgery is an important part of the recovery process. While it is normal to feel anxious about resuming your normal routine, it is essential to gradually reintegrate activities that you enjoy into your life. In this subchapter, we will discuss how you can safely and effectively return to your daily activities and hobbies after undergoing robotic knee replacement surgery.

It is important to follow your surgeon's post-operative instructions carefully to ensure a successful recovery. Your surgeon will provide you with guidelines on when you can start resuming your normal activities and hobbies. It is crucial to listen to your body and not push yourself too hard too soon. Gradually increase the intensity and duration of your activities to avoid overexerting your new knee joint. Many patients find that participating in physical therapy sessions can help them regain strength and flexibility in their knee joint. Your physical therapist will work with you to develop a customized exercise program that will help you improve your range of motion and reduce pain and swelling. By following your physical therapist's recommendations, you can safely return to your daily activities and hobbies without risking injury to your new knee joint.

As you begin to resume your daily activities and hobbies, it is important to pay attention to any warning signs that your knee may be overworked. If you experience increased pain, swelling, or stiffness in your knee joint, it is essential to take a break and consult with your healthcare provider. Ignoring these warning signs can lead to complications and prolong your recovery process.

In conclusion, returning to your daily activities and hobbies after undergoing robotic knee replacement surgery is an important milestone in your recovery journey. By following your surgeon's post-operative instructions, working with a physical therapist, and listening to your body, you can safely and effectively resume your normal routine. Remember to be patient with yourself and give your body the time it needs to heal and adjust to your new knee joint. With dedication and perseverance, you can successfully return to the activities and hobbies you love.

## **06** Chapter 6: Frequently Asked Questions About Robotic Knee Replacement

Dr Santosh Kumar

#### How Long Will My Robotic Knee Replacement Last?

When considering a robotic knee replacement surgery, one of the most common questions that patients have is, "How long will my robotic knee replacement last?" This is a valid concern, as patients want to ensure that their new knee joint will provide long-lasting relief from pain and improved mobility. While the lifespan of a robotic knee replacement can vary from patient to patient, studies have shown that these advanced procedures can last for up to 20 years or more.

The longevity of a robotic knee replacement largely depends on a variety of factors, including the patient's age, activity level, overall health, and adherence to post-operative care instructions. Younger patients tend to put more stress on their knee joints due to their higher activity levels, which can lead to faster wear and tear on the artificial joint. However, advancements in robotic technology have made it possible for these replacements to withstand more wear and tear than traditional knee replacements, making them a viable option for patients of all ages.

In addition to age and activity level, the materials used in the robotic knee replacement can also impact its lifespan. High-quality materials such as titanium, ceramic, and polyethylene are often used in modern knee replacements to ensure durability and longevity. These materials are designed to withstand the wear and tear of everyday activities and provide patients with a stable and reliable joint for years to come. While robotic knee replacements are designed to last for many years, it is important for patients to follow their surgeon's post-operative care instructions to ensure the longevity of their new joint. This may include physical therapy, regular exercise, and avoiding high-impact activities that could put unnecessary strain on the knee joint. By following these guidelines, patients can help maximize the lifespan of their robotic knee replacement and enjoy long-lasting relief from knee pain.

In conclusion, robotic knee replacements have revolutionized the field of orthopedic surgery by offering patients a durable and long-lasting solution for knee pain. While the lifespan of a robotic knee replacement can vary depending on various factors, patients can expect their new joint to last for up to 20 years or more with proper care. By choosing a reputable surgeon, adhering to post-operative care instructions, and maintaining a healthy lifestyle, patients can enjoy the benefits of their robotic knee replacement for many years to come.

### Can I Play Sports After Robotic Knee Replacement?

Patients often wonder if they will be able to resume playing sports after undergoing robotic knee replacement surgery. The good news is that many patients are able to return to their favorite physical activities after having this procedure. However, it is important to follow the advice of your healthcare provider and physical therapist to ensure a safe and successful recovery.

One of the key benefits of robotic knee replacement is the precision and accuracy with which the surgery is performed. This can result in a more natural feeling and functioning knee joint, which can make it easier to participate in sports activities. Additionally, robotic knee replacement can help to preserve more of the patient's natural bone and tissue, which can lead to a quicker recovery time and less pain after surgery.

It is important to remember that every patient is different, and the ability to play sports after robotic knee replacement will depend on a variety of factors including the type of sports you wish to participate in, your overall health and fitness level, and the specific details of your surgery. Your healthcare provider will be able to provide you with personalized recommendations based on your individual circumstances.

In general, low-impact sports such as swimming, cycling, and walking are usually safe to resume after robotic knee replacement surgery. These activities can help to improve strength, flexibility, and range of motion in the knee joint without putting too much stress on the new implant. However, high-impact sports such as running, basketball, and soccer may need to be avoided or modified to reduce the risk of damaging the new knee joint.

Ultimately, the decision to return to sports after robotic knee replacement surgery should be made in consultation with your healthcare provider. They will be able to assess your progress during the recovery process and provide guidance on when it is safe to resume physical activities. By following their advice and taking things slowly, many patients are able to successfully return to their favorite sports after having robotic knee replacement surgery.

#### Page 45

#### What Are the Risks and Complications of Robotic Knee Replacement?

Robotic knee replacement surgery has revolutionized the way orthopedic surgeons approach knee replacement procedures. While the use of robotic technology has significantly improved the accuracy and precision of surgery, it is important for patients to be aware of the potential risks and complications associated with this advanced procedure. Understanding these risks can help patients make informed decisions about their treatment options and better prepare for their recovery.

One of the primary risks associated with robotic knee replacement surgery is infection. Despite strict sterile protocols in place during surgery, there is always a risk of infection at the surgical site. Infections can be serious and may require additional treatment, such as antibiotics or even surgical intervention to remove infected tissue. Patients should closely monitor their surgical incision for any signs of infection, such as redness, swelling, or discharge, and report any concerns to their healthcare provider immediately.

Another potential complication of robotic knee replacement surgery is blood clots. Blood clots can form in the legs after surgery, a condition known as deep vein thrombosis (DVT), and can be life-threatening if they travel to the lungs and cause a pulmonary embolism. To reduce the risk of blood clots, patients may be prescribed blood-thinning medications and encouraged to move their legs regularly after surgery. It is important for patients to follow their healthcare provider's instructions closely to minimize the risk of complications. Nerve damage is another risk associated with robotic knee replacement surgery. While rare, nerve damage can occur during surgery and may result in numbness, tingling, or weakness in the affected limb. In some cases, nerve damage may be temporary and resolve on its own, but in other cases, it may be permanent. Patients should discuss the risk of nerve damage with their surgeon before undergoing robotic knee replacement surgery and report any unusual sensations or changes in sensation to their healthcare provider.

Lastly, there is a risk of implant failure with robotic knee replacement surgery. While robotic technology has improved the accuracy of implant placement, there is always a risk that the implant may fail over time. Implant failure may require revision surgery to replace the implant and restore proper function to the knee joint. Patients should be aware of the signs of implant failure, such as pain, instability, or limited range of motion, and follow up with their healthcare provider if they experience any of these symptoms.

In conclusion, while robotic knee replacement surgery offers many benefits, it is important for patients to understand the potential risks and complications associated with this advanced procedure. By being informed and proactive in their care, patients can minimize the likelihood of complications and achieve successful outcomes from robotic knee replacement surgery. It is essential for patients to communicate openly with their healthcare providers and follow their recommendations for post-operative care to ensure a smooth recovery and optimal long-term results.

## O7 Chapter 7: Finding the Right Surgeon for Your Robotic Knee Replacement

Dr Santosh Kumar

### **Researching Orthopedic Surgeons**

Researching orthopedic surgeons is a crucial step in the process of undergoing a robotic knee replacement surgery. It is important to find a surgeon who is experienced, skilled, and knowledgeable in the field of orthopedics, particularly in robotic-assisted procedures. Patients should do thorough research to ensure they are choosing the right surgeon for their specific needs and preferences.

When researching orthopedic surgeons, patients should start by asking for recommendations from their primary care physician, friends, family, or other healthcare professionals. It can also be helpful to read online reviews and testimonials from other patients who have undergone similar procedures with the surgeon in question. This can provide valuable insight into the surgeon's skills, bedside manner, and overall patient satisfaction.

Patients should also consider the surgeon's education, training, and experience in performing robotic knee replacement surgeries. It is important to choose a surgeon who is board-certified, has completed specialized training in robotic-assisted procedures, and has a track record of successful outcomes. Patients can also inquire about the surgeon's complication rates, revision rates, and patient satisfaction scores to gauge their overall performance.

In addition to researching the surgeon's qualifications and experience, patients should also consider their personal rapport with the surgeon. It is important to feel comfortable and confident in the surgeon's abilities, as well as to trust their judgment and recommendations. Patients should schedule a consultation with the surgeon to discuss their treatment plan, ask any questions they may have, and assess their overall comfort level with the surgeon.

Overall, researching orthopedic surgeons is a critical step in ensuring a successful robotic knee replacement surgery. By taking the time to thoroughly research potential surgeons, patients can make an informed decision that aligns with their individual needs and preferences. Choosing the right surgeon can make a significant difference in the outcome of the surgery and ultimately improve the patient's quality of life.

#### Questions to Ask During Your Consultation

When preparing for a robotic knee replacement surgery, it's essential to gather as much information as possible during your consultation with your orthopedic surgeon. Asking the right questions can help you feel more confident and informed about the procedure. Here are some important questions to consider asking during your consultation:

Can you explain the robotic knee replacement procedure to me in detail?
It's important to have a clear understanding of what the surgery entails, including how the robotic technology will be used during the procedure. Your surgeon should be able to explain the process in a way that is easy for you to understand.

2. What are the potential risks and complications associated with robotic knee replacement surgery?

While robotic knee replacement is generally considered safe, it's important to be aware of any potential risks or complications that could arise during or after the surgery. Your surgeon should be able to provide you with detailed information about these risks and how they will be managed.

3. How long is the recovery process, and what can I expect during rehabilitation? Understanding the recovery process is crucial for setting realistic expectations about your recovery timeline. Your surgeon should be able to provide you with an overview of what to expect during the rehabilitation process and how long it may take for you to fully recover.

4. What are the expected outcomes of robotic knee replacement surgery? It's important to have a clear idea of what you can expect in terms of pain relief, mobility improvement, and overall function following the surgery. Your surgeon should be able to provide you with information about the expected outcomes based on your individual circumstances.

5. Can you provide me with any success stories or testimonials from patients who have undergone robotic knee replacement surgery? Reading about the experiences of other patients who have undergone robotic knee replacement surgery can help you feel more confident about your decision. Your surgeon may be able to provide you with success stories or testimonials from previous patients who have had positive outcomes after the procedure. By asking these questions during your consultation, you can ensure that you have a thorough understanding of the robotic knee replacement procedure and feel more prepared for the surgery and recovery process. Remember, your surgeon is there to help guide you through the process and address any concerns or questions you may have along the way.

#### Choosing the Best Surgeon for Your Needs

When it comes to choosing the best surgeon for your robotic knee replacement surgery, there are several factors to consider. While there are many skilled surgeons out there, not all of them may have the experience or expertise in robotic knee replacement procedures. It is important to do your research and find a surgeon who is not only qualified but also has a proven track record of successful outcomes.

One of the first things to look for when choosing a surgeon is their level of experience with robotic knee replacement surgeries. Ask how many procedures they have performed and what their success rate is. A surgeon who has extensive experience with robotic surgeries is more likely to have the skills and knowledge needed to provide you with the best possible outcome.

In addition to experience, it is also important to consider the surgeon's credentials and training. Make sure they are board-certified in orthopedic surgery and have received specialized training in robotic knee replacement procedures. You may also want to ask about their affiliations with reputable medical institutions and whether they are actively involved in research and advancements in the field. Another important factor to consider when choosing a surgeon is their communication style and bedside manner. You want to feel comfortable talking to your surgeon and confident in their ability to answer your questions and address any concerns you may have. A good surgeon will take the time to explain the procedure, discuss your treatment options, and involve you in the decision-making process.

Finally, don't be afraid to seek out second opinions and compare different surgeons before making a decision. It is important to find a surgeon who not only meets your medical needs but also makes you feel heard and supported throughout the surgical process. By taking the time to research and choose the best surgeon for your robotic knee replacement surgery, you can increase your chances of a successful outcome and a faster recovery.

## **08** Chapter 8: Resources for Patients Considering Robotic Knee Replacement

#### Support Groups and Online Communities

Support groups and online communities can play a crucial role in the journey of patients undergoing robotic knee replacement surgery. These groups provide a platform for individuals to connect with others who are going through similar experiences, share knowledge, and offer support and encouragement. By joining a support group, patients can gain valuable insights into the procedure, recovery process, and potential challenges they may face post-surgery.

One of the key benefits of participating in support groups is the opportunity to learn from the experiences of others who have already undergone robotic knee replacement surgery. Hearing success stories and testimonials from fellow patients can provide reassurance and encouragement to those who may be feeling anxious or uncertain about the procedure. These stories can offer valuable insights into what to expect during the surgery, recovery, and rehabilitation phases, as well as tips for overcoming common obstacles.

Online communities also provide a convenient and accessible way for patients to connect with others, regardless of their location or mobility restrictions. Through online forums, social media groups, and virtual support networks, patients can engage in discussions, ask questions, and seek advice from a diverse range of individuals who have firsthand experience with robotic knee replacement surgery. These platforms can also serve as a source of emotional support, inspiration, and motivation for patients as they navigate their own recovery journey. In addition to emotional support, support groups and online communities can also offer practical guidance and resources to help patients better prepare for their robotic knee replacement surgery. Members of these groups often share valuable tips, strategies, and resources related to pre-surgery preparation, post-operative care, physical therapy exercises, and lifestyle adjustments. By tapping into the collective knowledge and expertise of the community, patients can enhance their overall experience and improve their chances of a successful recovery.

Overall, support groups and online communities can be invaluable resources for patients undergoing robotic knee replacement surgery. By connecting with others who have shared experiences, patients can gain emotional support, practical guidance, and inspiration to help them navigate the challenges of surgery and recovery. Whether in person or online, these communities offer a sense of camaraderie, understanding, and empowerment that can make a significant difference in the lives of patients on their journey to improved knee health and mobility.

# OO Chapter 9: Conclusion

Dr Santosh Kumar

### Taking Control of Your Knee Health

In this subchapter, we will discuss the importance of taking control of your knee health as a patient considering robotic knee replacement surgery. Your knee health is crucial to your overall well-being and quality of life, and it is essential to take proactive steps to ensure that your knees are in the best possible condition before and after surgery. By taking control of your knee health, you can maximize the success of your robotic knee replacement and expedite your recovery process.

One of the first steps in taking control of your knee health is to educate yourself about robotic knee replacement surgery. Understanding the procedure, benefits, and potential risks will empower you to make informed decisions about your treatment plan. Consult with your healthcare provider, ask questions, and research reputable sources to ensure that you are well-informed about your options.

Additionally, maintaining a healthy lifestyle is key to promoting optimal knee health. Regular exercise can help strengthen the muscles surrounding your knees, reducing the impact of daily activities and improving joint stability. A balanced diet rich in nutrients can also support joint health and minimize inflammation. By making healthy choices, you can support your knee health and enhance the success of your robotic knee replacement surgery. Another important aspect of taking control of your knee health is following your healthcare provider's recommendations for pre and post-operative care. This may include physical therapy, prescribed medications, and lifestyle modifications to promote healing and prevent complications. Be proactive in following your treatment plan and communicate openly with your healthcare team to ensure optimal outcomes.

Finally, don't underestimate the power of a positive mindset in promoting knee health and recovery. Surround yourself with a supportive network of family and friends, seek out success stories and testimonials from other patients who have undergone robotic knee replacement surgery, and stay focused on your goals for rehabilitation and improved mobility. By taking control of your knee health and approaching your surgery with a proactive mindset, you can enhance the success of your robotic knee replacement and enjoy a better quality of life.

#### Embracing a New Chapter with Robotic Knee Replacement

As you embark on the journey of robotic knee replacement surgery, you are embracing a new chapter in your life. This innovative approach to knee replacement surgery offers patients a higher level of precision, customization, and faster recovery times compared to traditional methods. By choosing robotic knee replacement, you are taking a proactive step towards improving your quality of life and regaining mobility.

One of the key benefits of robotic knee replacement surgery is the level of precision it offers. The advanced technology used in robotic-assisted surgery allows for more accurate placement of the knee implant, resulting in better alignment and overall function. This can lead to improved outcomes and a reduced risk of complications post-surgery. By embracing this new chapter with robotic knee replacement, you are giving yourself the best chance for a successful and longlasting result.

Many patients who have undergone robotic knee replacement surgery have shared their success stories and testimonials, highlighting the positive impact it has had on their lives. From being able to walk pain-free for the first time in years to returning to their favorite activities with ease, these individuals have experienced a newfound sense of freedom and independence. By hearing these inspiring stories, you can feel confident and reassured in your decision to choose robotic knee replacement as a solution for your knee pain. As you prepare for your robotic knee replacement surgery, it is important to have a clear understanding of what to expect before, during, and after the procedure. By working closely with your healthcare team, including your orthopedic surgeon and physical therapist, you can develop a comprehensive treatment plan that is tailored to your specific needs and goals. Embracing this new chapter with robotic knee replacement means being proactive in your recovery journey and committing to the necessary steps to achieve optimal results.

In conclusion, choosing robotic knee replacement is a positive step towards improving your quality of life and regaining mobility. By embracing this new chapter with confidence and determination, you are setting yourself up for success and a brighter future. Remember, you are not alone on this journey – there is a supportive community of patients who have been in your shoes and are now living their best lives thanks to robotic knee replacement. Embrace this new chapter with open arms, knowing that you are taking control of your health and well-being.

### Moving Forward with Confidence in Your Recovery

Congratulations on making the decision to undergo robotic knee replacement surgery! As you embark on this journey towards improved mobility and reduced pain, it is important to remember that your recovery process will require time, patience, and dedication. With the help of advanced robotic technology and a skilled medical team, you are on the path to regaining your quality of life. One key aspect of a successful recovery from robotic knee replacement surgery is maintaining a positive mindset. It is normal to experience a range of emotions, including fear, uncertainty, and frustration, but it is important to focus on the progress you are making and the improvements in your mobility. By staying positive and motivated, you will be better equipped to tackle the challenges that may arise during your recovery.

In addition to a positive mindset, setting realistic goals for your recovery can help you stay on track and motivated. Whether your goal is to walk without assistance, return to your favorite activities, or simply reduce your pain levels, having a clear vision of what you want to achieve can help you stay focused and committed to your rehabilitation program. Remember that progress may be gradual, but every small step forward is a victory worth celebrating.

As you continue with your post-operative exercises and physical therapy, it is important to listen to your body and communicate openly with your healthcare team. If you experience any pain, swelling, or discomfort during your recovery, do not hesitate to reach out to your surgeon or physical therapist for guidance. Your medical team is there to support you every step of the way and will work with you to address any concerns that may arise.

Lastly, remember that recovery from robotic knee replacement surgery is a journey, not a race. Be patient with yourself and trust in the process. With dedication, perseverance, and the support of your medical team, you can move forward with confidence in your recovery and ultimately enjoy the benefits of improved mobility and a better quality of life. Stay positive, stay focused, and most importantly, stay committed to your journey towards a healthier, happier you.

#### Page 62

## Watch Video



Click the image or link : https://www.youtube.com/watch?v=yzioDM0hAAw

#### MOMENTUM ORTHOCARE CLINIC

#### Helpline :+91 98319 11584

Belle Vue Clinic : Room No 5, Belle Vue Clinic, 9, Loudon St, Elgin, Kolkata, 700017 Laketown : Plot Number - 332, Near Lake Town, Block A, Lake Town, Kolkata, 700089 Gariahat : Hindustan Rd, Gariahat, Kolkata, 700029, India

#### www.mykneemylife.org

Email : santdr@gmail.com

Dr Santosh Kumar

## Disclaimer

- 1. This ebook is not intended as a substitute for the medical advice of physicians. The reader should regularly consult a physician in matters relating to his/her health and particularly with respect to any symptoms that may require diagnosis or medical attention.
  - 2. Any trademarks, service marks, product names or named features are assumed to be the property of their respective owners, and are used only for reference. There is no implied endorsement if we use one of these terms.
  - 3. The author / publisher of this Ebook and the accompanying materials have used their best efforts in preparing this Ebook. The author / publisher make no representation or warranties with respect to the accuracy, applicability, fitness, or completeness of the contents of this Ebook. The information contained in this Ebook is strictly for educational purposes. Therefore, if you wish to apply ideas contained in this Ebook, you are taking full responsibility for your actions.
  - 4. The eBook has been circulated to a limited group of private readers at free of cost. There is no commercial gain by way of sale of book.
  - 5. Every care has been taken to prevent copyrighted images / contents from appearing in the ebook. But if by chance any minute part of the content had appeared without our knowledge, kindly notify us if you are the rightful owner. We shall have them removed immediately.
  - 6. The author and publisher shall in no event be held liable to any party for any direct, indirect, punitive, special, incidental or other consequential damages arising directly or indirectly from any use of this material, which is provided "as is", and without warranties.
  - 7. Also, you should use this information as you see fit, and at your own risk. Your particular situation may not be exactly suited to the examples illustrated here; in fact, it's likely that they won't be the same, and you should adjust your use of the information and recommendations accordingly.

#### ABOUT DR SANTOSH KUMAR



MBBS, DIPLOMA IN ORTHOPEDICS, M.CH - ORTHOPEDICS CONSULTANT ORTHOPEDIC & JOINT REPLACEMENT SURGEON, KOLKATA

PREVIOUSLY ORTHOPEDIC SURGEON JIPMER HOSPITAL DIRECTORATE GENERAL OF HEALTH SERVICE GOVT. OF INDIA TRAINED IN COMPUTER NAVIGATED JOINT REPLACEMENT FROM ASCULAP ACADEMY, GERMANY

DIRECTOR ASCULAP ACADEMY ASIA PACIFIC SURGEON TRAINING

CERTIFICATE OF INTERNATIONAL EXCELLENCE IN COMPUTER ASSISTED JOINT REPLACEMENT

PRESIDENT OF POORVA INTERNATIONAL ORTHOPEDIC

Dr. Santosh Kumar is one of best orthopedic (arthroplasty) surgeon in Eastern India, and nearby regions for Knee, Hip and Shoulder replacement, Spine surgery, Rotator cuff surgery and other keyhole procedures like ACL reconstruction surgery and knee arthroscopy. He has done more than 10000+ orthopedics surgeries successfully and have more than 20 years of experience in field of Arthroplasty. He had been instrumental in bringing the world's best joint replacements to the masses in eastern India. In 2013 he had introduced the Orthopilot Navigation system for joint replacement and today the city of Kolkata has become a hub of Joint replacement for while of Eastern India. Today keeping at par with the best in the world He has been instrumental in introducing the world's first FULLY ACTIVE AND AUTOMATIC ROBOT for knee replacement surgery